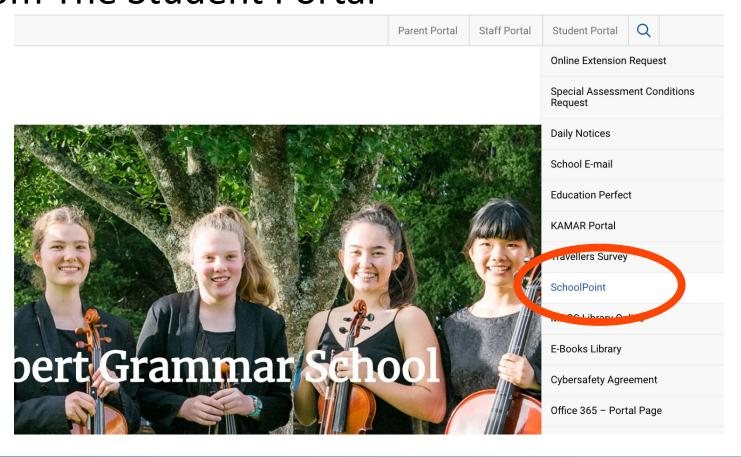

SCHOOL POINT

STUDENT AND PARENT INFORMATION

How to make your selections Go to the MAGS website and select SchoolPoint from The Student Portal



1. Login using your KAMAR username & Password



Getting Started with Online Course Selection



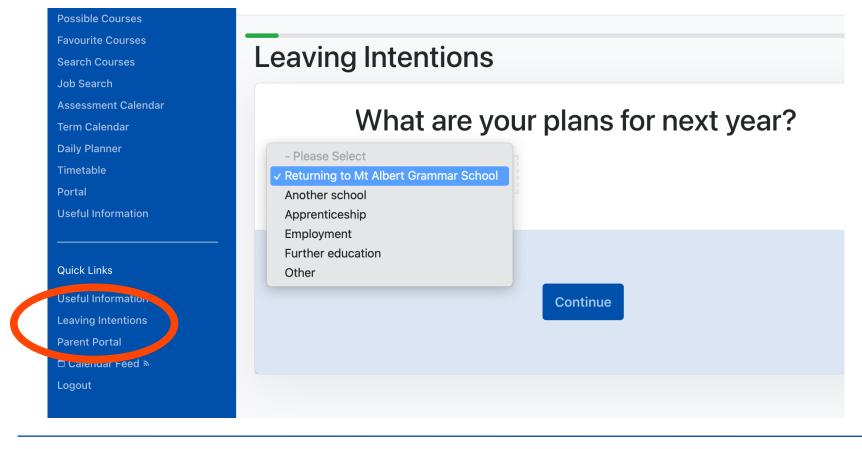
Making informed decisions about which academic courses to study is really important. Mount Albert Grammar School offers a wide variety of courses at each year level. The MAGS Schoolpoint course selection tool is designed to help you make the best possible choices by giving you information about individual courses and showing how they pathway from the junior into the senior school and beyond.

There are prerequisites that must be met to gain entry into most courses for NCEA and you will find information about any prerequisites in the course information.

It is important to take advantage of the opportunities for advice which the school provides as you plan your courses for the coming year. Please visit the Careers Department and make an appointment to see Ms Kerrin Hanson if you need help or advice in planning for your future.

2. Let us know whether you are returning next year

If it doesn't automatically ask you for this information you can select Leaving Intentions from the left-hand menu at the very bottom (under Quick links)

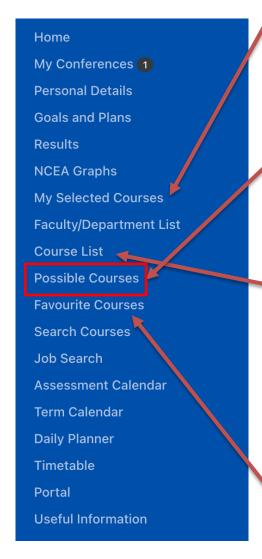


3. Updating Personal Information

- It is not compulsory for you to update this information but it is helpful when you do leave school to have further contact details for you.
- Remember if you do have your Driver's License (Learners, Restricted or Full) you get credits. See Mr Todd to complete the form.

Personal Email Address:		Mobile Number:	
Driver's licence:		Defensive Driving:	
I have no driver licence	~	-	~
Distance Learning:		Linked In URL:	
	~	https://www.linkedin.com/in/sergei.ageev	

4. Understanding the Menu Bar and Options



My Selected Courses

- This will show you the courses you have selected for 2023 and within this menu you can also Remove courses if you have changed your mind.

Possible Courses

- This will show you the list of courses that you are eligible to choose based on your current year and current courses.

Courses List

- This will show you all the courses available at MAGS. You can use this to find a course that you may not be eligible to automatically select but can put in a 'Request Exemption' to be considered for the course.

Favourite Courses

 If you have saved any favourite courses, you can view them here.

- 5. Look through the **Possible Course** that you are eligible to choose
- Year 11 in 2023 (current Year 10) need to choose 6 [please note that 11SD1 (Double Science) & 11EL3 (EOSL) each count as two options.]

11 Science Double 1	11SD1	A.S. 90929 v4	3	Information
This takes up 2 or your selections.		A.S. 90930 v3	4	
		A.S. 90934 v4	4	Remove

- Year 12 in 2023 (current Year 11) need to choose 6 [please note that 11EL3 counts as two options]
- Year 13 in 2023 (current Year 12) need to choose 5 note also that
 Year 13 pupils will be able to select up to 4 single period Scholarship courses as 'Backups' once they have selected their 5 main subjects (see

later info)

Courses already selected will show a tick.



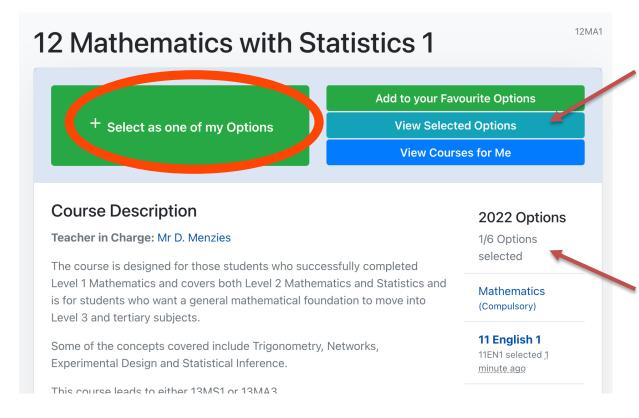
6. You may be directed to make some choices first.

- Year 11 2023 (current Year 10) will be directed to select an English and Maths course before you can choose other courses (see below)
- Year 12 2023 (current Year 11) will need to select an English course before you can choose other courses. You may also be best to choose Maths if you still need Numeracy (speak to your Maths teacher)
- Year 13 2023 (current Year 12) are not required to choose any particular subjects but you may need to consider options that cover UE Literacy if you plan to go to University and have not completed this qualification and you will need at least 3 University Approved subjects if you wish to gain the University Entrance Qualification.



7. If you decide that you wish to **select a course** you can add it as one of your Options.

Remember to check the Pathway, prerequisites and standards/credits studied.



On the right hand side:

You will also see a link to view your Selected Options, Add to Favourites or View other course.

And, you will see a list of the options you have selected so far and how many more you can choose.



- 8. If you are not able to automatically select a course it will say why, but it is possible to request a special exemption if necessary (Request Exemption). It is advisable to speak to the teacher in charge first.
- This request will not count as one of your main choices. You will still need to make your 5 or 6 other choices.

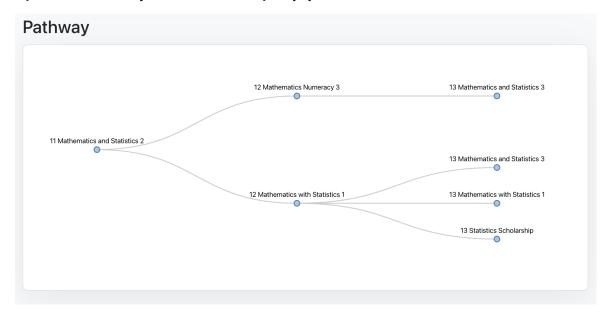
It may take some time to get a response to this request so please complete your other options.

Possible reasons:

- If you are not studying a prior course required for automatic selection
- If choosing one course means you can not study another course at the same time (do not select Request exemption in this case).
- If you are not in the current year to be able to select the course.



- 9. Additional Points to consider when selecting Options.
- All students need to **read the Prerequisites** required to get into this course and aim to achieve the required results for automatic entry.
- Make sure you have read about any Supplementary Costs (very important for courses like Outdoor Education)
- Check the **Pathway of Courses** for options right through to Year 13. If you plan to go to University, please ensure that you are on a pathway to select 3 or more UE (University Entrance) approved courses.
- You should also look at the information on Career Pathways and Pathway Tags that links to the NZ Careers website.



10. Courses will be identified as **UE** (**University Entrance**) **approved** in SchoolPoint. This is also a list of options at MAGS that are UE courses.

Course Code	Course Name	Course Code	Course Name
12DNA	12 Dance Accelerate	13FR1	13 French 1
13AC1	13 Accounting 1	13GE1	13 Geography 1
13AB1	13 Agribusiness 1	13GE2	13 Geography 2
13AG1	13 Agriculture and Horticultural Science 1	13GM1	13 German 1
13AH1	13 Art History 1	13HE1	13 Health Science 1
13BI1	13 Biology 1	13HI1	13 History 1
13BI2	13 Biology 2	13HI2	13 History 2
13BU1	13 Business Studies 1	13JP1	13 Japanese 1
13MCS	13 Calculus Scholarship	13MA3	13 Mathematics and Statistics 3
13CM1	13 Chemistry 1	13MC1	13 Mathematics with Calculus 1
13CM2	13 Chemistry 2	13MS1	13 Mathematics with Statistics 1
13CH1	13 Chinese 1	13MD1	13 Media Studies 1
13CS1	13 Classical Studies 1	13MM3	13 Modern Music 3
13DN1	13 Dance 1	13MU1	13 Music 1
13DNA	13 Dance Accelerate	130E1	13 Outdoor Education 1
13DS1	13 Design 1	13PN1	13 Painting 1
13VC1	13 Design and Visual Communication 1	13PF1	13 Performance Physical Ed. 1
13DT2	13 Digital Technology 2	13PH1	13 Photography 1
13DR1	13 Drama 1	13PY1	13 Physics 1
13DRA	13 Drama Accelerate	13PY2	13 Physics 2
13SE1	13 Earth and Space Science 1	13PS1	13 Psychology 1
13EC1	13 Economics 1	13MSS	13 Statistics Scholarship
13EN1	13 English 1	13RM1	13 Te Reo Māori 1
13EN2	13 English 2	13RR1	13 Te Reo Rangatira 1
-13ENS	13 English Scholarship	13TP1	13 Technology Product Design 1

11. Scholarship courses

These Scholarship courses will count as one of your main options and offer Level 3 standards along with studying for the Scholarship exam:

Course Code	Course Name
13MCS	13 Calculus Scholarship
13ENS	13 English Scholarship
13MSS	13 Statistics Scholarship

These Scholarship courses are one period per week and can only be selected (listed as Backup but will be a one period course) once all the Core Options have been chosen. Year 13 (current Year 12) students are the only ones who can automatically select these as Back ups after choosing their 5 main options.

Course Code	Course Name
13BIS	13 Biology Scholarship
13CMS	13 Chemistry Scholarship
13CSS	13 Classics Scholarship
13ECS	13 Economics Scholarship
13GES	13 Geography Scholarship
13HIS	13 History Scholarship
13PYS	13 Physics Scholarship
13HPS	13 Scholarship Health and Physical Education
_13MDS	13 Media Scholarship

12. Each **course code** helps you to identify the Level of the course and the type of standards that are covered within the course:

If the course code starts with:

11 = Level 1, 12 = Level 2, 13 = Level 3

All courses offer credits that are eligible towards achieving the relative NCEA Qualification (this includes Unit standards)

If the course code ends with:

S = Scholarship course (note that some courses are only 1 period per wk)

A = Accelerated course which offers standards above the relative level

1 = a course which is endorsable

2 = a course which meets the minimum requirements for endorsement (often only has one external)

3 = a course which is not endorsable and may offer a mixture of Achievement and Unit standards

4 = A course which only offers Unit standards

M = A MAGnet course which is taught at off site once a week

13. Reviewing your Selected Courses

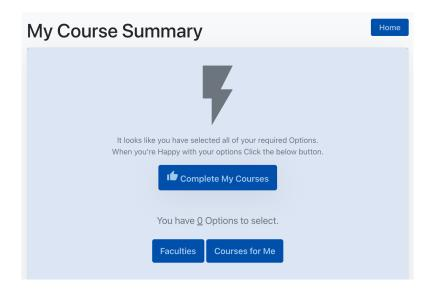
Once you have selected all your courses you will be able to Review your selected courses and see a summary of information on the standard, supplementary costs and total credits (both internal and external) that you are choosing. Eg:

Please review your courses.

Total Credits Available: 127 credits.

Externally Assessed Credits: 53 credits. **Internally Assessed Credits:** 74 credits.

Once all options have been selected you can click 'Complete My Courses' However, you can still go back and Remove or change courses after clicking 'Complete My Courses'



14. Prerequisite exams and Next steps

(more information will be sent to students and parents at a later point)

Once the results of the **Prerequisite exams** have been confirmed, each Head of Department will review the list of students who have requested each course.

If students <u>do not meet the prerequisites</u> required, or HoF approval, the Head of Department will contact students and parents to inform them that they have not met the prerequisites at this point and students will then *need to select a further option using a paper form* (not SchoolPoint) available through the Deans.

Following the release of the final NCEA results in January, students will have the chance to apply via <u>an online form</u> to request permission for a place in any course and they will be informed via email of the outcome.

If they still do not meet the requirements for their chosen course students will need to attend the **Course Confirmation day** at the end of January.

Students need to be aware that **some courses may become full** after the first review of Prerequisite entries so ensure that you consider your options carefully.

15. Where to go for Help

There are several people who can help you through this process in selecting your options:

12 Accounting 2

Information specific to the course - each course will have a Teacher in Charge listed so that you know who to contact:

+ Select as one of my Options

Course Description

Teacher in Charge: Mr B. Gilbert

Information about Career Pathways – you can either speak to the teacher in charge of if you need specific advice about Career Pathways you can contact the Head of Careers - Ms Kerrin Hanson (KHanson@mags.school.nz)

Help on which combination of courses to choose and help to check you are on a University Entrance Pathway – see your Mentor or your Dean

Technical help with SchoolPoint if you are having problems selecting options – Miss Tanya Rose (trose@mags.school.nz)