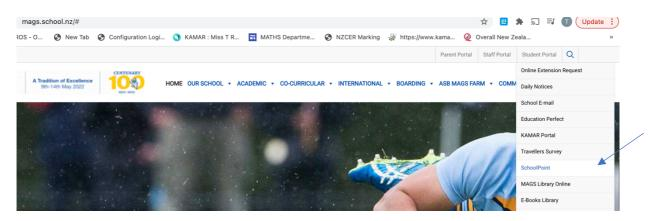
Assessment Calendar for Students & Parents

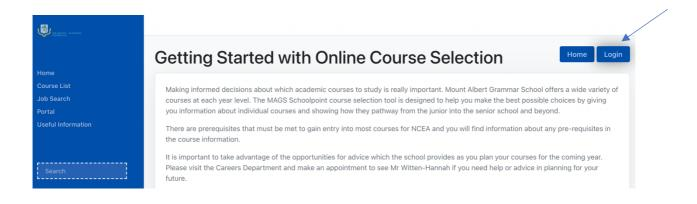
1. Go to the MAGS website and select **'SchoolPoint'** from the Student Portal (or Parent Portal).



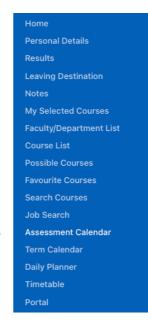
2. Select 'Login' at the top right of the screen and once selecting the Account type select 'Sign in with Google' and enter your student email address and password. Caregivers can login using a Google or Microsoft email account if it is the one registered with the school – otherwise they can be sent a Sign-in Code by using the email address that is registered with the school.

This link will take you to a helpful video created by School Point if you are having problems signing in.

https://inboxdesign.crisp.help/en-nz/article/signing-in-to-schoolbridge-schoolpoint-1d57h8x/



- 3. From the Home page you can select
 - Assessment Calendar
 - Term Calendar
 - Daily Planner

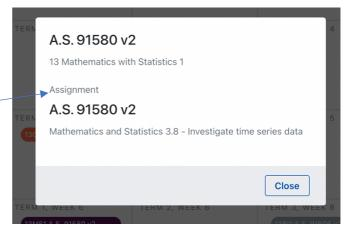


4. The **'Term Calendar'** is the easiest way to see, at a glance, when Assessments are due or taking place. Assessments may be published with a specific final date or they may be published over a period of time if it is an assessment over a number of days.

TERM 1, WEEK 4	TERM 2, WEEK 4 13Bit A.S. 91604 v2	TERM 3, WEEK 4	TERM 4, WEEK 4
TERM 1, WEEK 5 13CM1 A.S. 91393 v2	TERM 2, WEEK 5 13MS1 A.S. 91581 v2 13MS1 A.S. 91581 v2	TERM 3, WEEK 5	TERM 4, WEEK 5
TERM 1, WEEK 6 13MS1 A.S. 91580 v2	TERM 2, WEEK 6	TERM 3, WEEK 6	TERM 4, WEEK 6
TERM 1, WEEK 7 13BI1 A.S. 91603 v3	TERM 2, WEEK 7	TERM 3, WEEK 7	TERM 4, WEEK 7

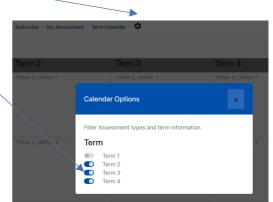
The colour represents the Assessment type: Assessment, Assignment, Checkpoint, Performance, Test, Practical, Portfolio/Project.

When you click on the Assessment it will show you the standard number, course and title of the standard. It also states what type of Assessment it is.



5. In '**Term Calendar'** mode you can turn on or off various terms. Click on the *cog symbol* at the top of the screen.

The terms that are turned on are blue Terms that are turned off are not blue



6. 'Assessment Calendar' takes you to the daily

breakdown of the Calendar with the <u>Authenticity and Plagiarism statements at the</u> <u>top</u>. In this view you can see if the task is over more than one day and see the specific due date if it is a one-day Assessment. Again, the colour matches the type of assessment.

Add Note	Add Note	Add Note	Add Note	Add Note	Add Note	Add Note
24 ^{th (P} Open	25 ^{th (Popen}	26 ^{th (Popen}	27 ^{th (Dopen}	28 ^{th (Popen}	29 th [Closed]	30 th [Closed]
A.S. 916	A.S. 916	A.S. 916	A.S. 916	A.S. 916		
Add Note	Add Note	Add Note	Add Note	Add Note	Add Note	Add Note
31 ^{st (D} Open	1 ^{st (Day} Open	2 ^{nd (D} Open	3 ^{rd (Da} Open	4 ^{th (Da} Open	5 th [Closed]	6 th [Closed]
A.S. 915	A.S. 915	A.S. 915	A.S. 915	A.S. 915		
A.S. 915				A.S. 915		
Add Note	Add Note	Add Note	Add Note	Add Note	Add Note	Add Note
7 th	8 ^{th (Da} Open)	9 ^{th (Da} Open)	10 ^{th (D} Open	11 ^{th (D} Open	12 th [Closed]	13 th [Closed]
Queen's B'day						

Monday 05 July - Day: 1 <u>School is Open</u> Assessments	13MS1 Test	When you select the task(s) you can then see further details on the type of Assessment.
13 Mathematics with Statistics 1 A.S. 91585 v2: Mathematics and Stat [view] 13 Biology 1 A.S. 91605 v2: Biology 3.5 - Demons [view]	A.S. 91585 v2 13 Mathematics with Statistics 1 Mathematics and Statistics 3.13 - Apply probability concepts in solving problems Close	

7. In the 'Assessment Calendar' mode you can add in your own personal notes by selecting 'Add Note'. From there you can type your own note and select the class

Entry for in 2 months

5 th (Daopen	you are wanting to attach the note too. then save and display in your Daily Plann	
A.S. 915	Monday 05 July - Day: 1	
₩ A.S. 916	School is Open Assessments	Please enter your note here which will save against your planner
TERM 2	13 Mathematics with Statistics 1 A.S. 91585 v2: Mathematics and Stat [view] 13 Biology 1 A.S. 91605 v2: Biology 3.5 - Demons [view]	
Add Note		Select Class (optional)
		Save Close
		+ Reminder

8. The saved note will show on the day set in the 'Assessment Calendar' 5^{th (Da} Open and will then show in your own personal 'Daily Planner'. You can also set up reminders for a specific date to show in your Rememb... 'Daily Planner'. A.S. 913... **Daily Planner** Add Note 13 Chemistry 1 Remember to bring a calculator.

You should be reminded of these deadlines by your teachers in your lessons, but this can help you to plan well in advance the times when you may be busier than others to ensure that are prepared to meet your deadlines.

This is an active Calendar and can be updated as needed by your teachers. It is not advisable to print or sync this calendar as you may miss out on any changes.

You can add your own events such as sport activities which will have an impact on your ability to complete assessments so that you can ensure that you meet your deadlines.